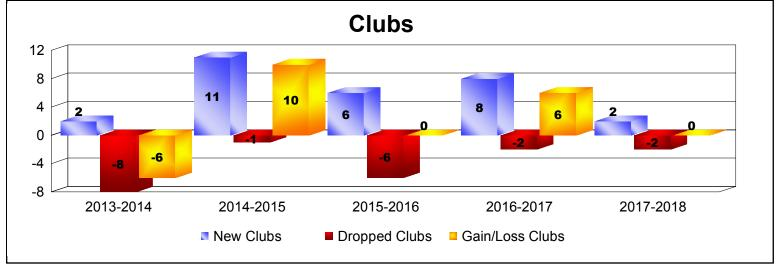
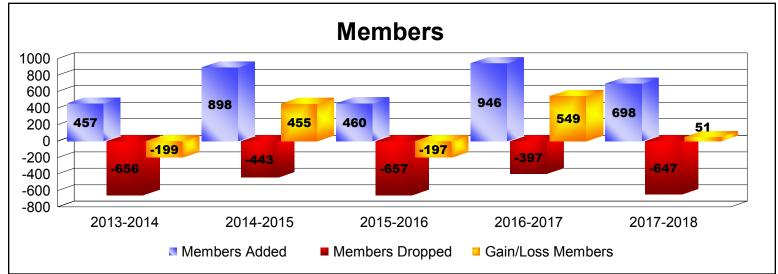
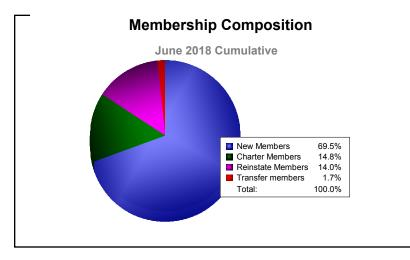
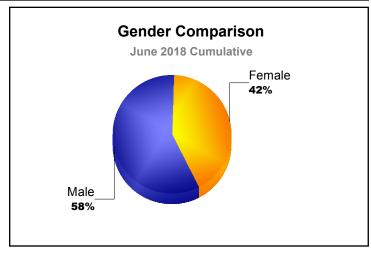
District 321B1 As of June 2018 Cumulative

Year	New Clubs	Dropped Clubs	Gain/ Loss Clubs	New Members	Charter Members	Reinstate Members	Transfer Members	Total Member Added	Total Members Dropped	Gain/ Loss Members
2013-2014	2	-8	-6	211	122	88	36	457	-656	-199
2014-2015	11	-1	10	569	293	25	11	898	-443	455
2015-2016	6	-6	0	266	162	29	3	460	-657	-197
2016-2017	8	-2	6	568	292	65	21	946	-397	549
2017-2018	2	-2	0	485	103	98	12	698	-647	51
Average	6	-4	2	420	194	61	17	692	-560	132









MBR0065 Page 1 of 1 8/27/2018 9:23:20AM